

SET Opportunity Day **2024 Results**



7 March 2025

www.homepro.co.th



Member of Dow Jones Sustainability Indices

Powered by the S&P Global CSA

Disclaimer

This Presentation (The "Presentation") has been prepared by Home Product Center Plc. The Presentation is private and confidential and is being made available for information purposes only. Accordingly, this Presentation may not be copied, reproduced or redistributed to any other person save with the prior written permission of the Company. By accepting this presentation, each recipient accepts and agrees with the Company that it will comply with, and that it will procure that any other person to whom it provides this Presentation complies with, the Terms set out herein and all applicable laws and regulations.

This Presentation is not a prospectus and is not intended to and does not constitute offer or solicitation of any offer in respect of securities. It does not constitute any recommendation or Investment advice, not intended to form the basis of an investment decision and should not be relied upon for such purpose. This Presentation has not been approved by any regulatory authority. Neither the Company or their respective advisers accepts any liability whatsoever arising in connection with the distribution of this Presentation to recipients hereof.

This Presentation is being supplied to you solely for your information and may not be reproduced, redistributed or passed on, directly or indirectly to any other person or published, in whole or in part, for any purpose. No part of this presentation may be reproduced or taken or transmitted. The distribution of this presentation in other jurisdictions may be restricted by law, and persons into whose possession this presentation comes should inform themselves about, and such restrictions. By accepting this presentation, you agree to be bound by the foregoing restrictions.

















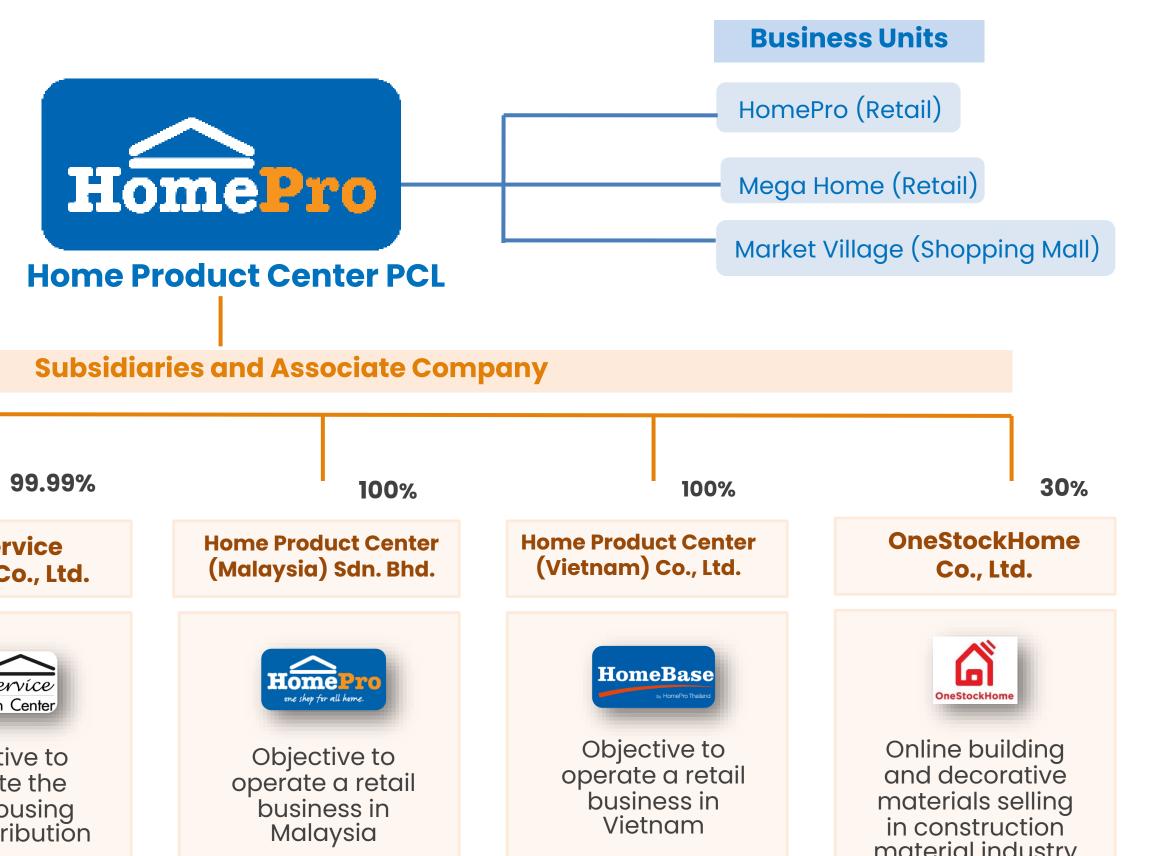
FT4 YOU ช่ายๆ 3 สั้นตอน

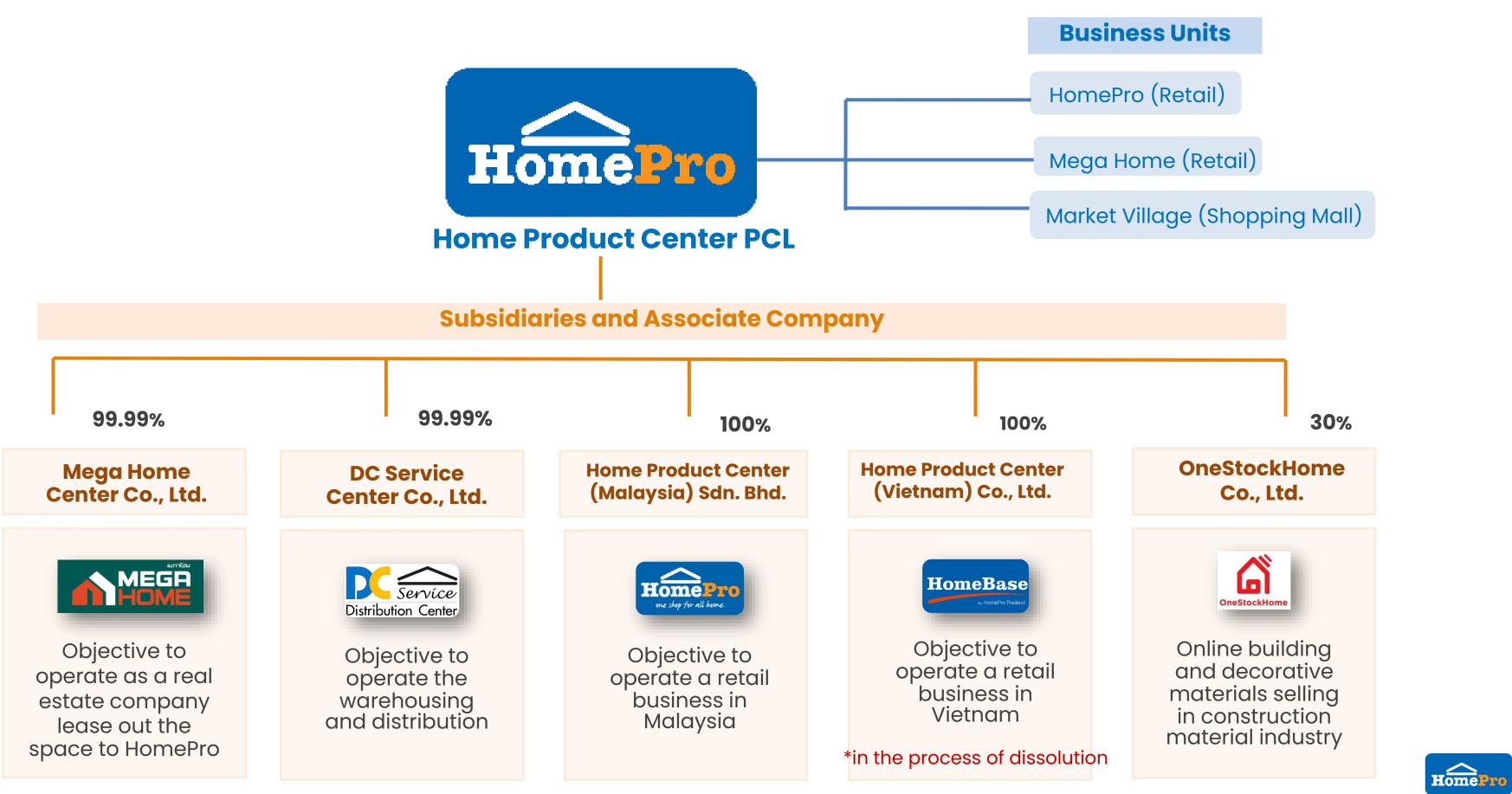
1.เลือกรูปแบบ 2.สั้งตัดขนาดตามต้องการ 3.ชำธะเงิน



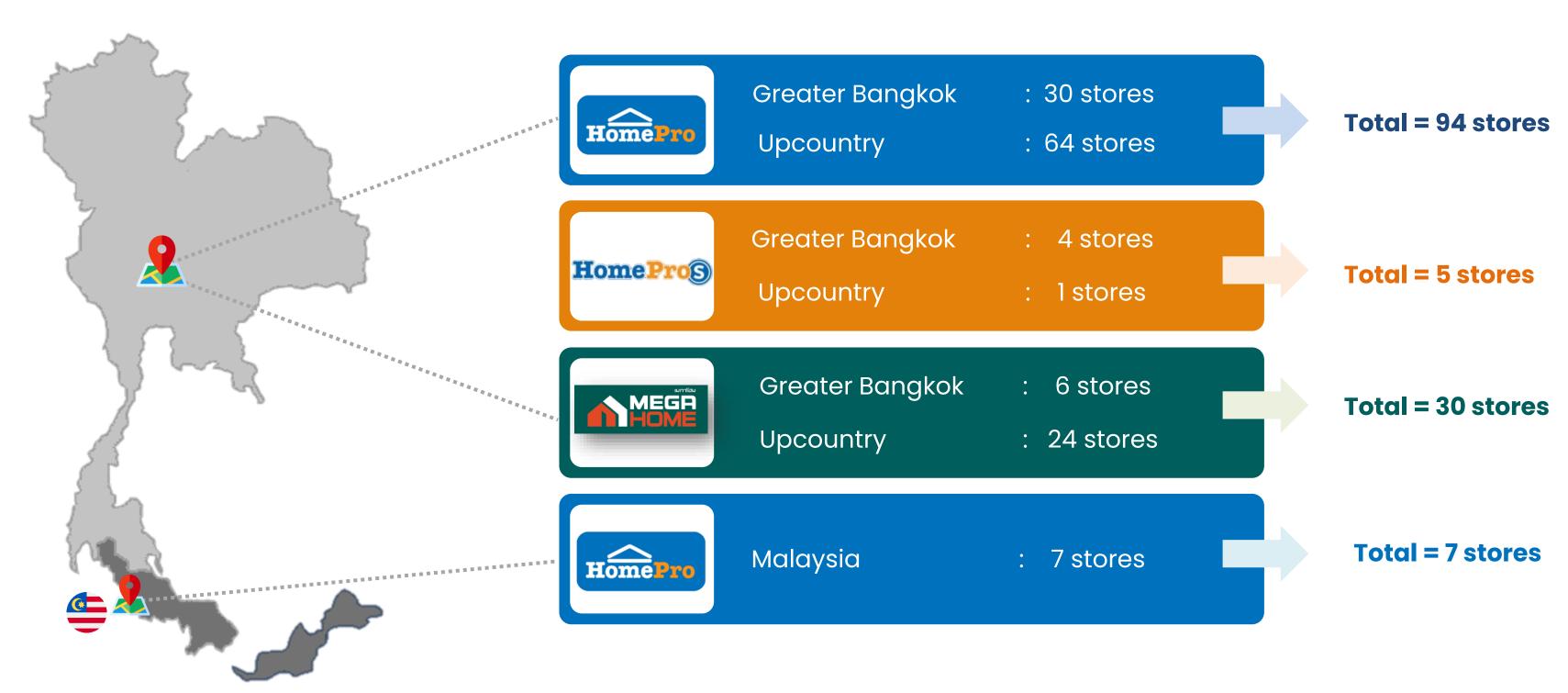


Corporate Group Structure






Store Footprint



As of 31 December 2024





Agenda

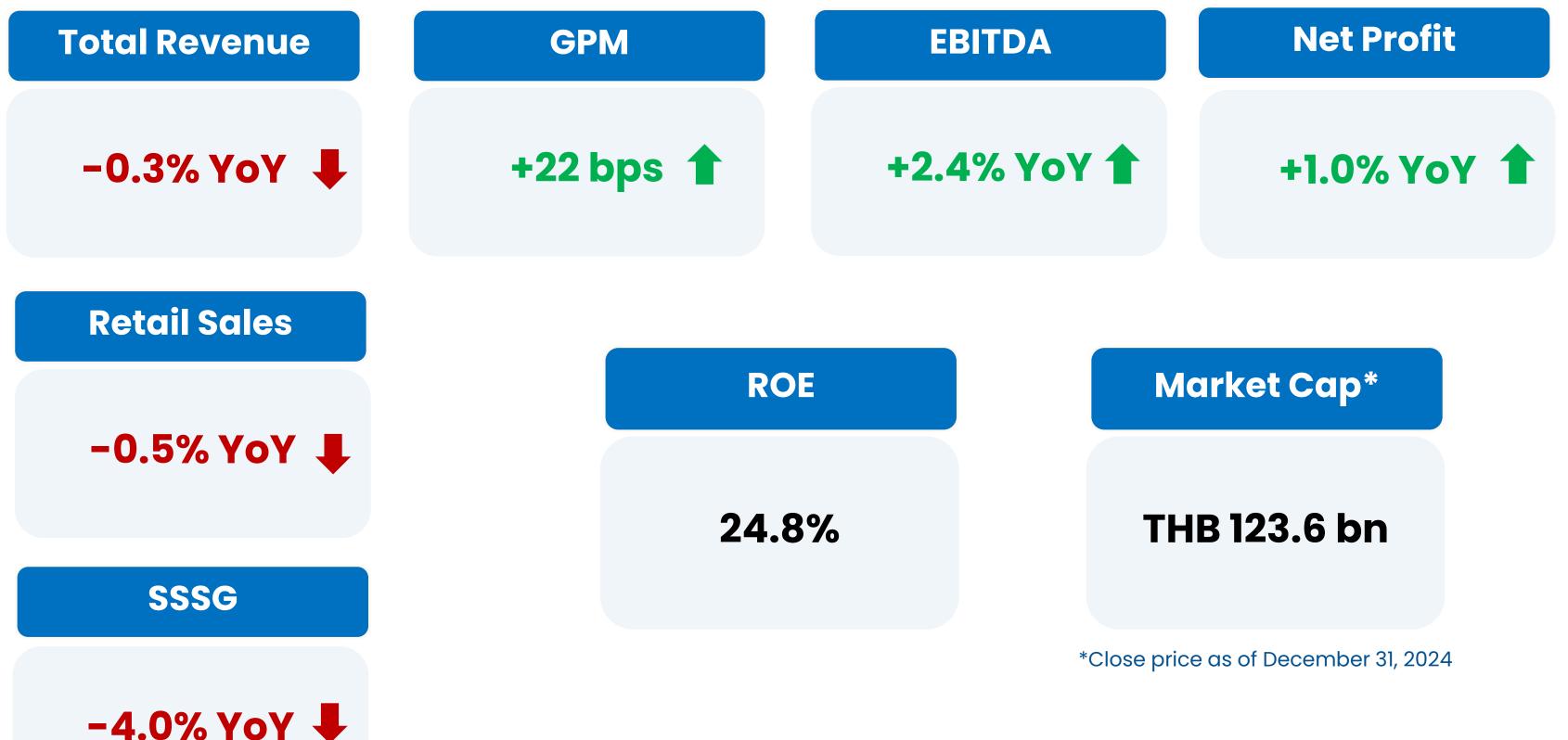
• 2024 Financial Results

Business Outlook

Sustainability Development



2024 Key Financials







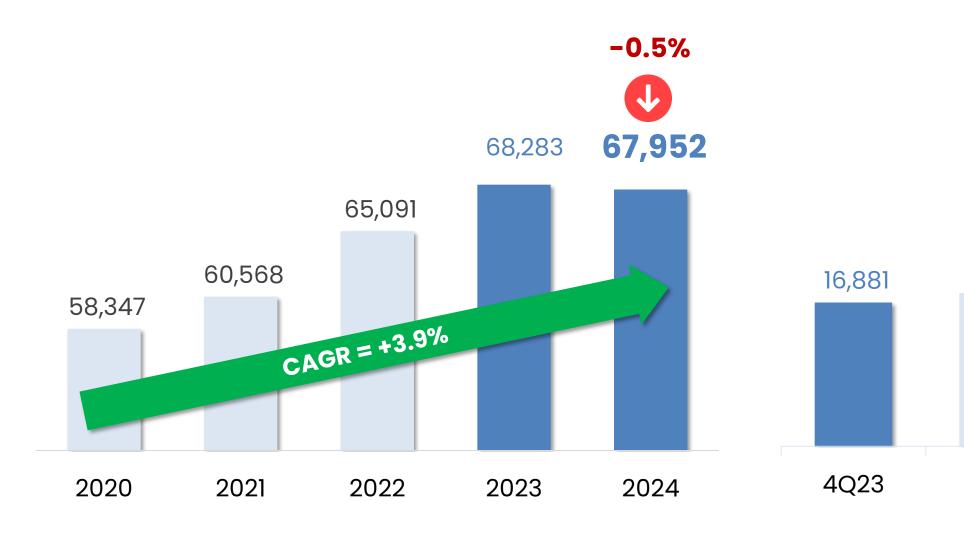
2024 Income Statement Summary

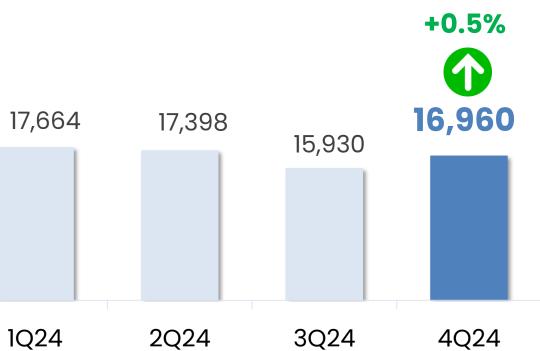
Unit : million Baht	2024	% of sales	2023	% of sales	Var	% change
Revenue from contracts with customers	67,952.02	100.00	68,283.31	100.00%	-331.29	-0.49%
Rental Income	1,854.37	2.73%	1,882.23	2.76%	-27.87	-1.48%
Other Income	2,770.13	4.08%	2,656.23	3.89%	113.90	4.29%
Total Revenues	72,576.52	106.81%	72,821.77	106.65%	-245.25	-0.34%
Cost of sales and service	49,728.45	73.18%	50,117.64	73.40%	-389.18	-0.78%
Gross profit	18,223.57	26.82%	18,165.67	26.60%	57.89	0.32%
Cost of Rental	816.45	1.20%	786.39	1.15%	30.06	3.82%
Selling and Administrative Expenses	13,340.93	19.63%	13,402.99	19.63%	-62.06	-0.46%
EBIT	8,690.69	12.79%	8,514.75	12.47%	175.93	2.07%
Share of profit (loss) from investment in associates	0.84	0.00%	-0.86	0.00%	1.70	197.25%
Financial Income	61.95	0.09%	27.73	0.04%	34.22	123.42%
Financial Cost	687.53	1.01%	567.46	0.83%	120.07	21.16%
Tax	1,562.40	2.30%	1,532.60	2.24%	29.80	1.94%
Net Profit	6,503.55	9.57%	6,441.56	9.43%	61.99	0.96%
Depreciation	3,542.62	5.21%	3,431.40	5.03%	111.23	3.24%
EBITDA	12,233.31	18.00%	11,946.15	17.49%	287.16	2.40%



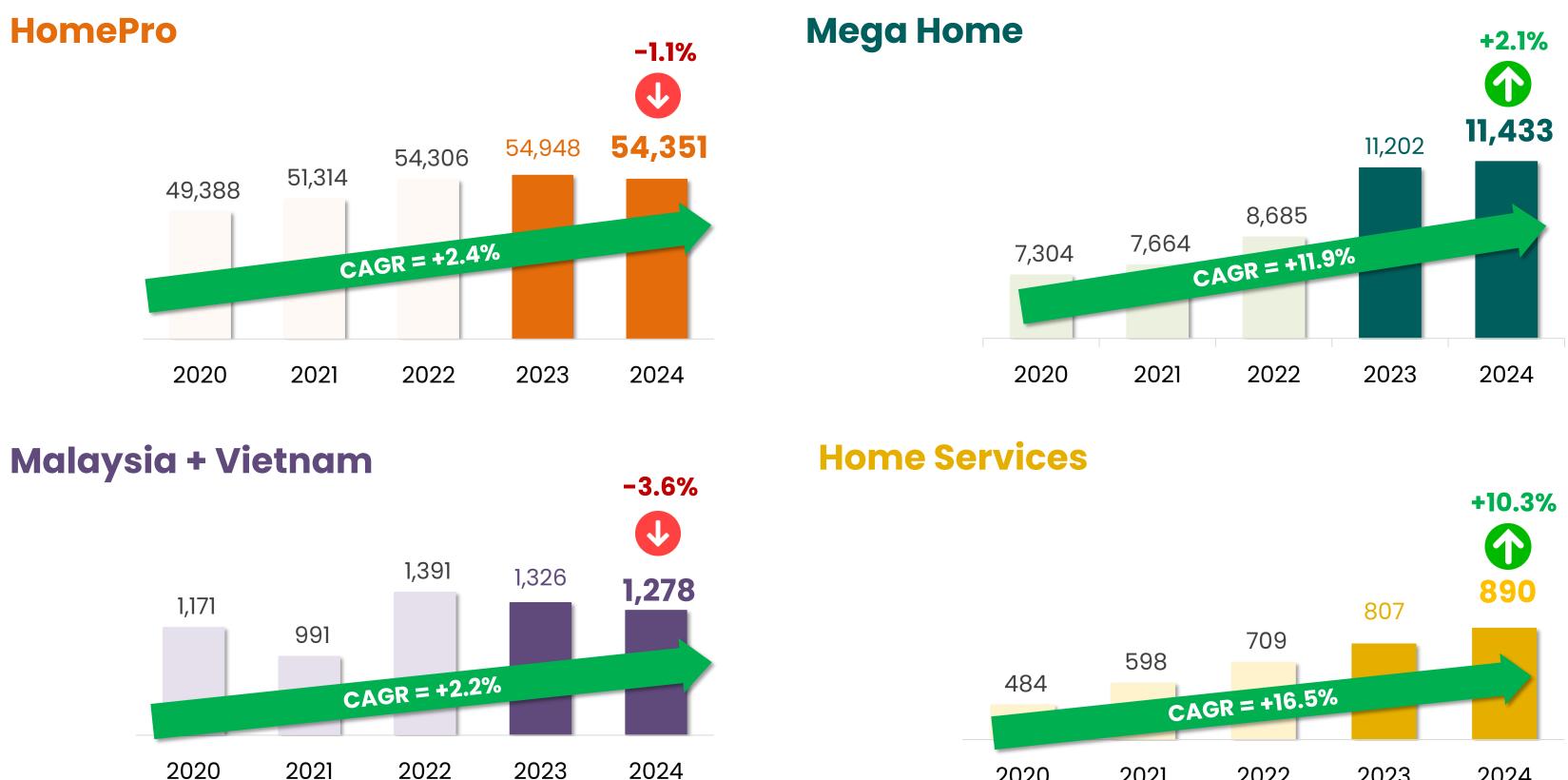
Sustainable Sales Growth

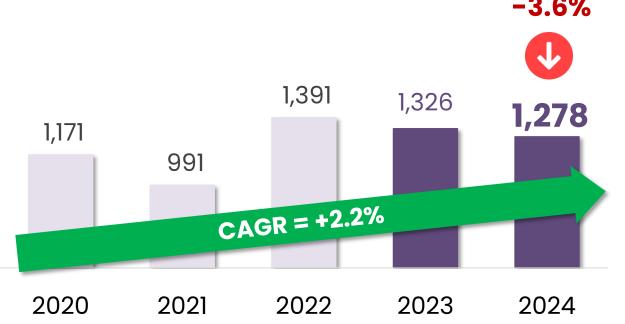
Consolidated Financial Statements

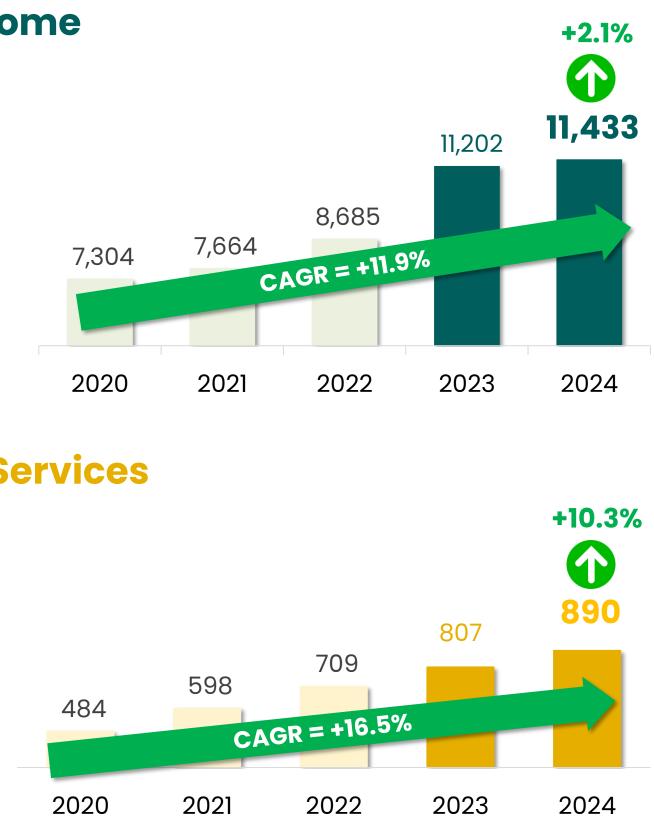




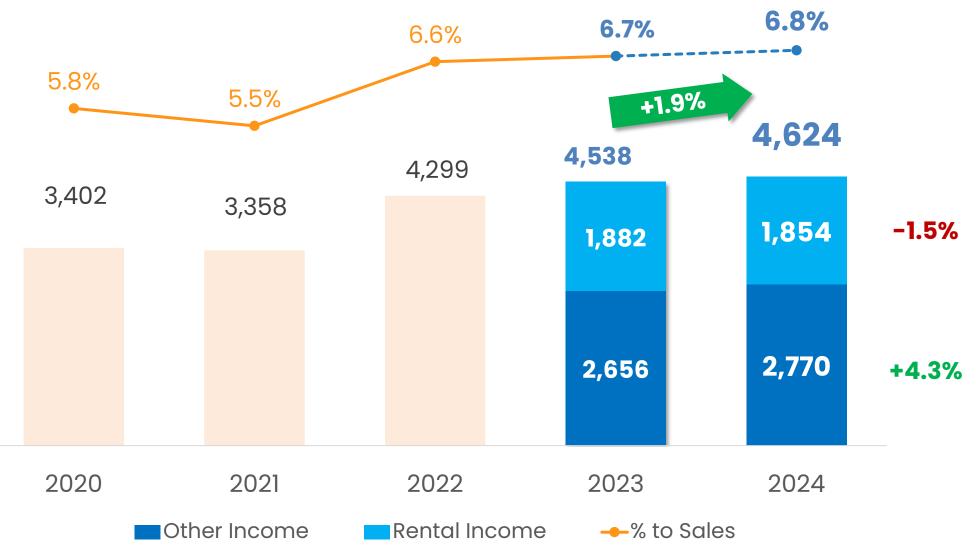
Sales Growth and SSSG by Business Unit







Other Income

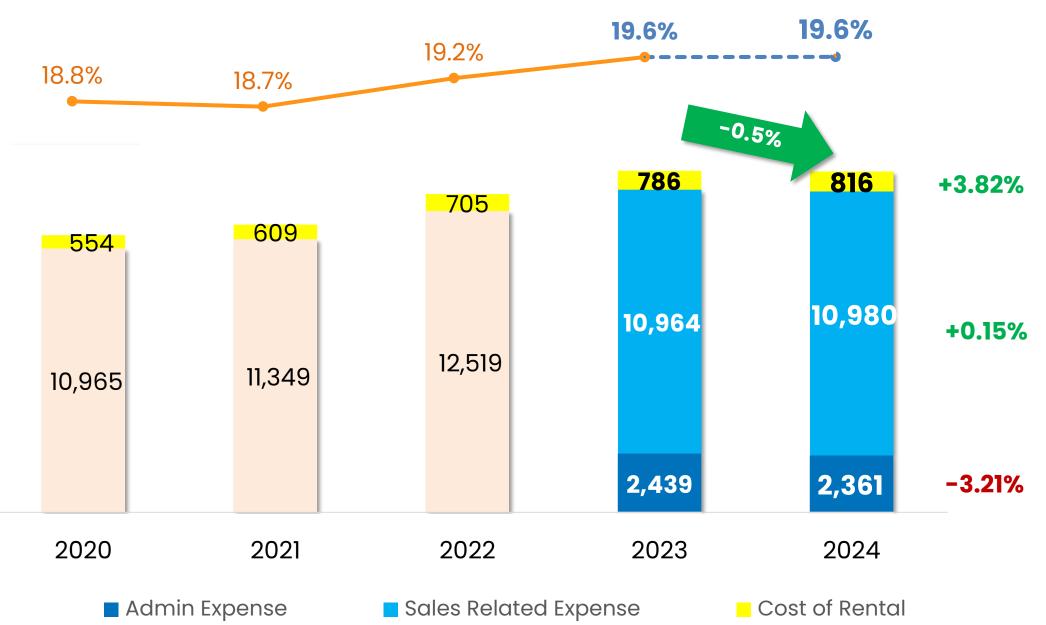


- In 2024, rental and service income decreased by 1.48% from the previous year. This decline was due to the absence of HomePro Expo and HomePro Fair events, which were typically held at convention and exhibition centers with participating vendors promoting their products.
- In 2024, other income increased by 4.29% from the previous year as a result of the increase in promotional activities with vendors both at physical stores and through online channels compared to the same period of the previous year.

Unit : million Baht



SG&A Expenses

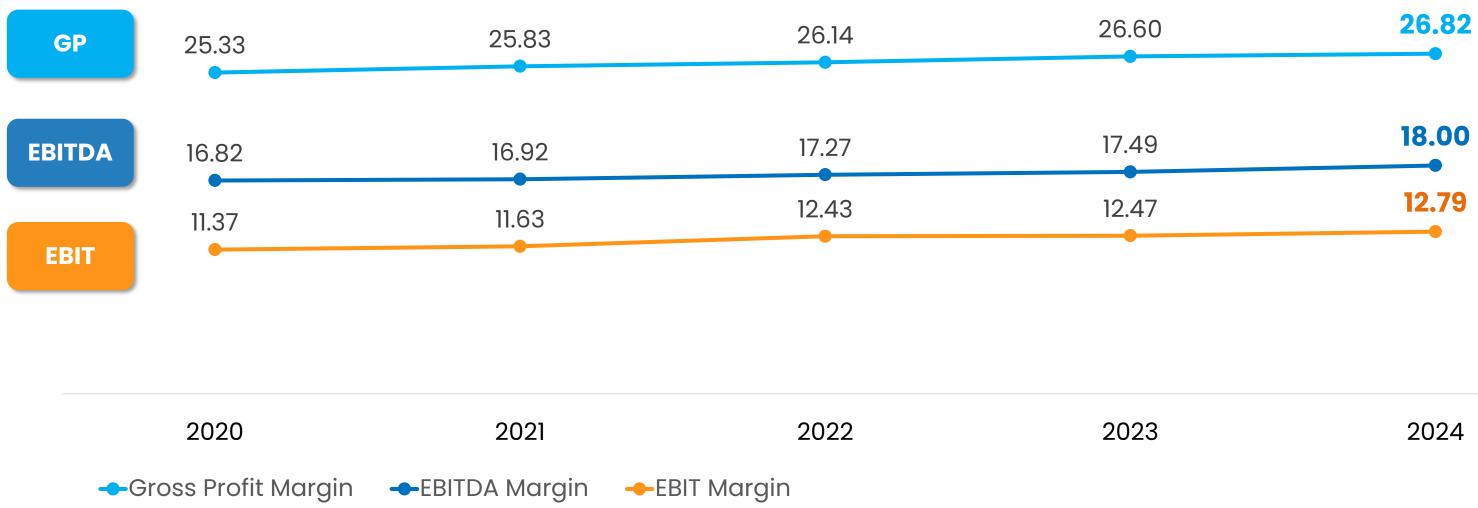


- In 2024, the SG&A as a percentage of sales remained constant at 19.63% compared to the previous year. The decreased expenses include utilities costs, outsourcing costs, and pre-operating expenses, while the increased expenses include marketing expenses, credit card fees, and depreciation.
- Cost of rental increased due to expansion of rental space regarding the opening of new HomePro stores in 2024, higher maintenance costs for buildings and shopping malls, along with more activities within the shopping malls.

Unit : million Baht



Profitability Ratio

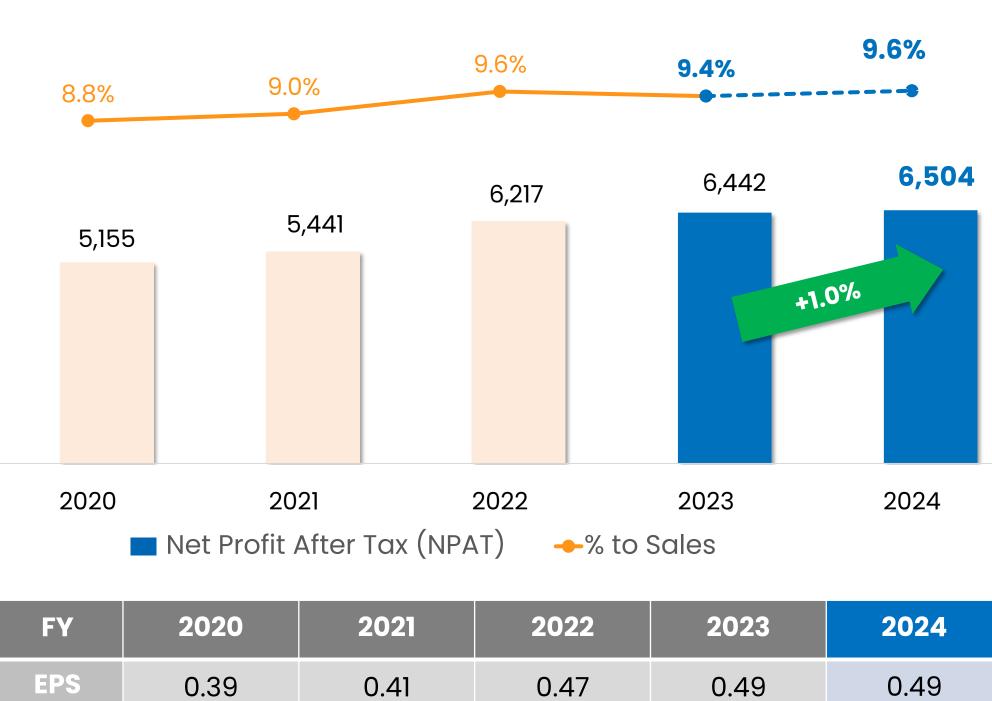


• In 2024, The gross profit margin as percentage of sales increased from 26.60% in the previous year to 26.82%, owing to higher sales mix of high-margin products from both HomePro and Mega Home business.

Unit : % to Sales



Net Profit & EPS



- NPAT in 2024 increased by 0.96% YoY.
- Earnings per share (EPS) were 0.49 Baht in 2024.

2023	2024
0.49	0.49

Unit : million Baht




Balance Sheet at a Glance

Unit : million Baht	31 Dec 2024	31 Dec 2023	Var	% change
Cash & Deposit	5,553.72	6,428.67	-874.95	-13.61%
Inventory	14,899.73	13,965.27	934.46	6.69%
Land Building & Equipment	46,071.86	45,373.12	698.74	1.54%
Other Assets	3,139.56	3,280.82	-141.26	-4.31%
Total Assets	69,664.87	69,047.89	616.98	0.89%
Financial Debt*	23,589.33	24,591.74	-1,002.40	-4.08%
Account Payable	15,458.72	15,224.70	234.02	1.54%
Other Liabilities	3,814.38	3,672.66	141.72	3.86%
Total Liabilities	42,862.43	43,489.10	-626.67	-1.44%
Paid-Up Capital	13,151.20	13,151.20	N/A	N/A
Share Premium	646.32	646.32	N/A	N/A
Retain Earnings	13,004.91	11,761.26	1,243.65	10.57%
Total Equities	26,802.44	25,558.79	1,243.65	4.87%

* Included impact of TFRS16 on lease liabilities of 6,954.03 million Baht







Agenda

• 2024 Financial Results

Business Outlook

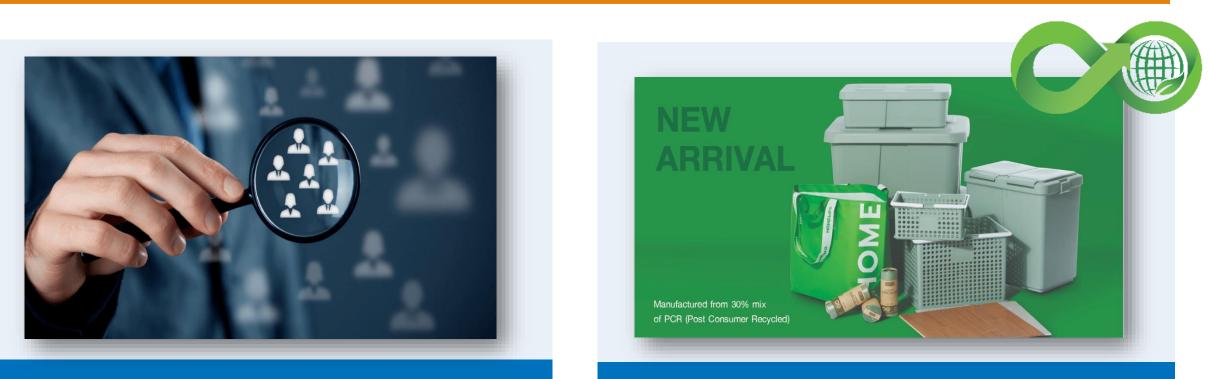
Sustainability Development



2025 Key Business Focus



1.0mni Channel



2. Demand Generation



4.Home Service



3. HomePro Ecosystem

5.Increase Efficiency



Margin Expansion Through Private Label











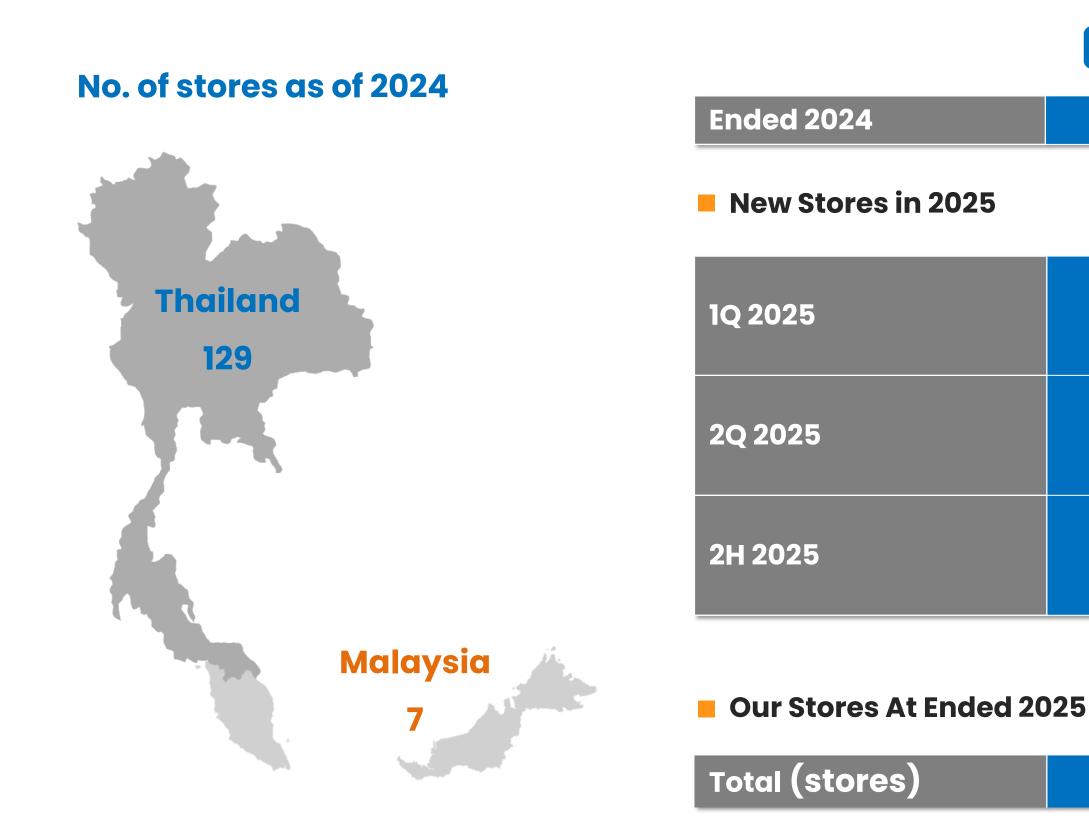
Unit : % to Sales

Quality and value

Continuous development



2025 Store Expansion Plan







6	5	
1		

	01	5 35	5 7
--	----	------	-----





Agenda

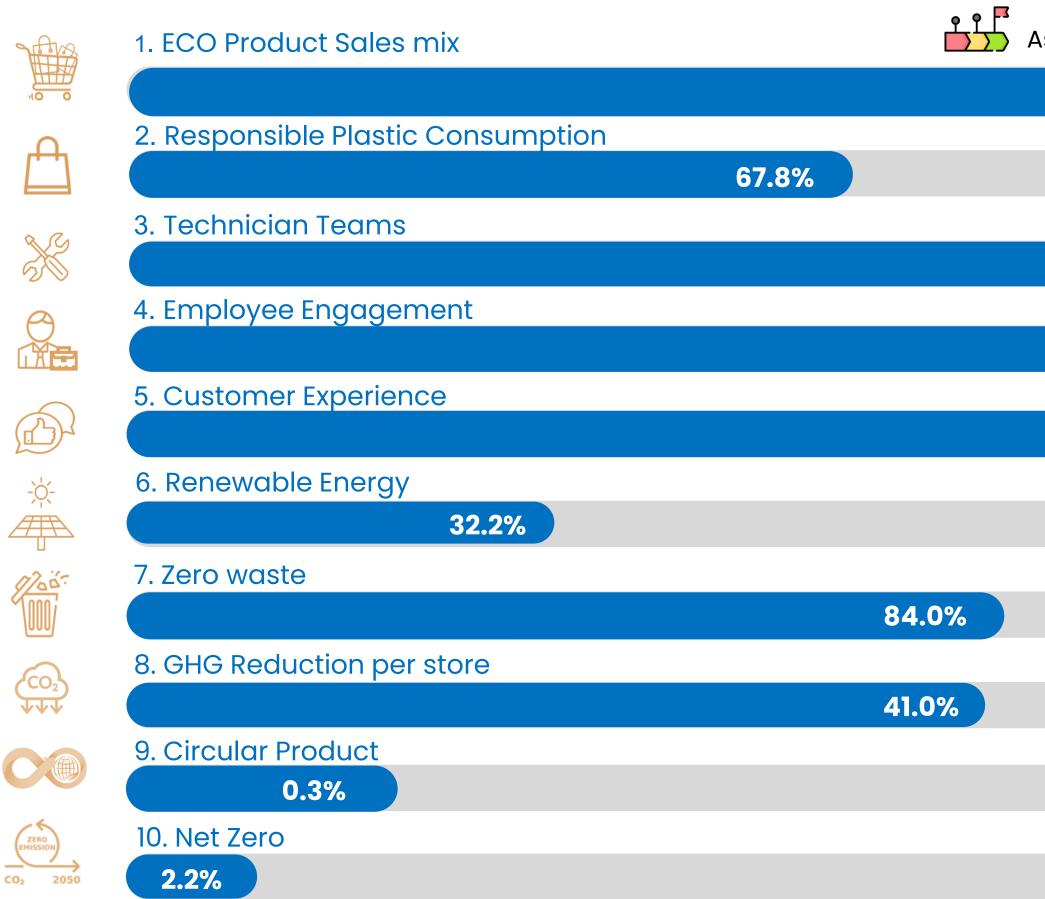
• 2024 Financial Results

Business Outlook

Sustainability Development



2025-2050 SD Roadmap



Target (%)	Target Year
50%	2025
100%	2025
7	2025
88.0%	2025
85.0%	2025
100.0%	2030
100.0%	2030
50.0%	2030
20.0%	2030
100.0%	2050 Hor
	50% 100% 7 1,800 88.0% 85.0% 100.0% 50.0% 20.0%

meP

Track Record of Endorsement in Key Sustainable Indices



S&P Global



Corporate Sustainability Assessment 2024 Score ©S&P Global 2025. For terms of use, visit www.spglobal.com/yearbook.

Ranked in the Top5% of Dow Jones Sustainability Indices (DJSI)



Included in the FTSE4Good since 2016



MSCI-ESG



Received AA rating from

Domestic



AGM Investors' Choice



Selected to be included in SET ESG Ratings, AA level of The Stock Exchange of Thailand of the year 2024.



Excellence CG Score



Listed in ESG100 Index



Received the Sustainability Disclosure Award for 2024 from Thaipat institute

Bloomberg



Received Bloomberg ESG Scores sustainability assessment at the "Leading" level for the third consecutive year

Received Sustainably Low Risk Rating in ESG Risk ranking



Ranked in the Equileap's Gender Equality



Anti-Corruption Certified



Contact Us



www.homepro.co.th





31 Prachachuen-Nonthaburi Rd, Bangkhen,