

Analyst Meeting |1Q'21 Result

May 10, 2021

i Disclaimer



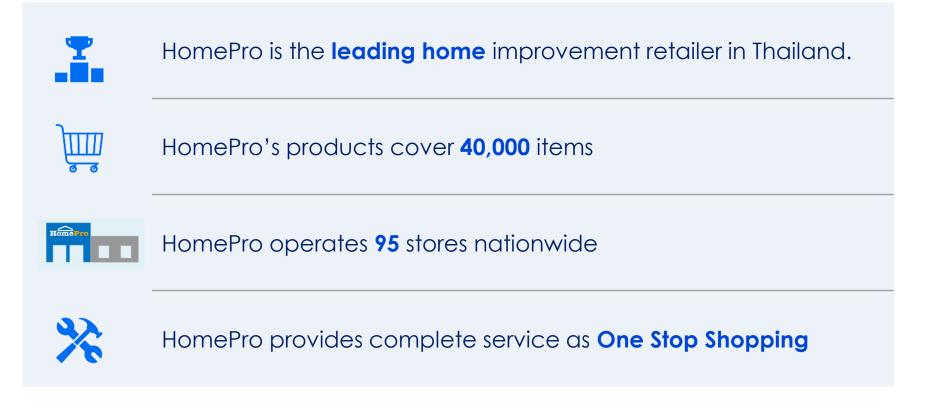
This Presentation (The "Presentation") has been prepared by Home Product Center Plc. The Presentation is private and confidential and is being made available for information purposes only. Accordingly, this Presentation may not be copied, reproduced or redistributed to any other person save with the prior written permission of the Company. By accepting this presentation, each recipient accepts and agrees with the Company that it will comply with, and that it will procure that any other person to whom it provides this Presentation complies with, the Terms set out herein and all applicable laws and regulations.

This Presentation is not a prospectus and is not intended to and does not constitute offer or solicitation of any offer in respect of securities. It does not constitute any recommendation or Investment advice, not intended to form the basis of an investment decision and should not be relied upon for such purpose. This Presentation has not been approved by any regulatory authority. Neither the Company or their respective advisers accepts any liability whatsoever arising in connection with the distribution of this Presentation to recipients hereof.

This Presentation is being supplied to you solely for your information and may not be reproduced, redistributed or passed on, directly or indirectly to any other person or published, in whole or in part, for any purpose. No part of this presentation may be reproduced or taken or transmitted. The distribution of this presentation in other jurisdictions may be restricted by law, and persons into whose possession this presentation comes should inform themselves about, and such restrictions. By accepting this presentation you agree to be bound by the foregoing restrictions.

















Home Product Center Plc. : Operating HomePro in Thailand



HUA HIN Market Village ňɔñu IJısílínöələə

Market Village Co., Ltd.

- Holds 99.99% of total shares
- Objective to manage rental space and provide utilities services to tenants.



- Holds 100% of total shares
- Objective to operate a retail business in Malaysia.



- Holds 99.99% of total shares
- Objective to operate retail business under trade name "Mega Home".



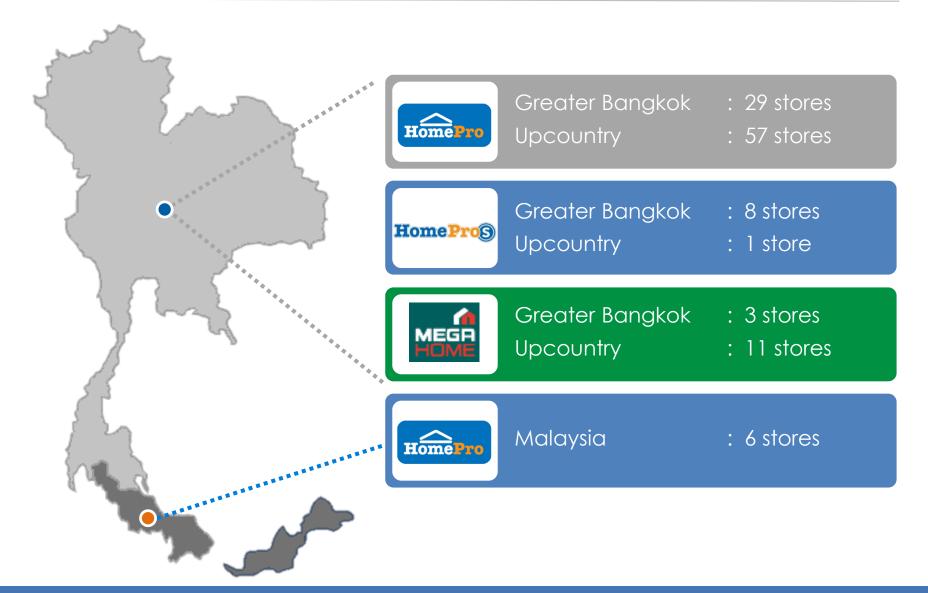


DC Service Center Co., Ltd.

- Holds 99.99% of total shares
- Objective to operate the warehousing and distribution.







Data as of December 31, 2020

P & L Summary



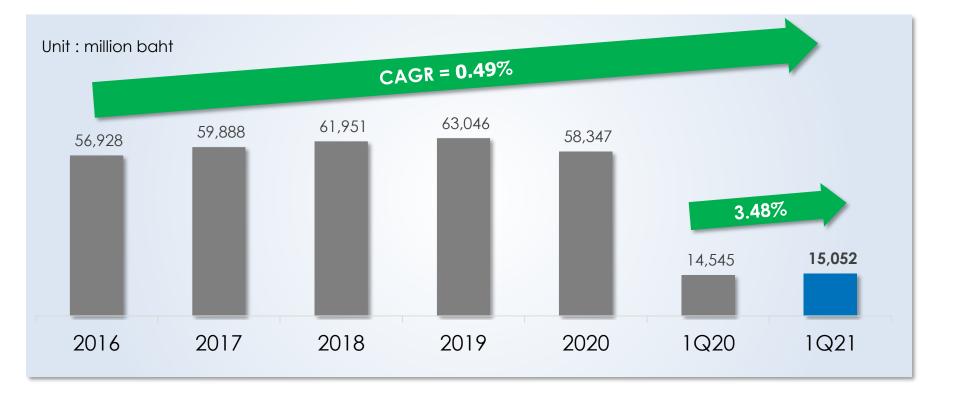
Unit : MB

	1Q'2021	% of sales	1Q'2020	% of sales	Var	% change
Revenue from contracts with customers	15,052.41	100.00	14,545.59	100.00	506.82	3.48
Rental Income	324.55	2.16	382.00	2.63	(57.45)	(15.04)
Other Income	455.61	3.03	399.70	2.75	55.90	13.99
Total Revenue	15,832.56	105.18	15,327.29	105.37	505.27	3.30
Cost of sales and service	11,179.18	74.27	10,806.38	74.29	372.80	3.45
Gross profit	3,873.23	25.73	3,739.21	25.71	134.02	3.58
Cost of Rental	162.68	1.08	150.00	1.03	12.68	8.45
selling and administrative expenses	2,693.23	17.89	2,709.73	18.63	(16.51)	(0.61)
EBIT	1,797.48	11.94	1,661.18	11.42	136.30	8.20
Financial Income	2.83	0.02	6.00	0.04	(3.18)	(52.93)
Financial Cost	106.75	0.71	115.06	0.79	(8.31)	(7.22)
Тах	331.08	2.20	285.60	1.96	45.49	15.93
Net Profit	1,362.47	9.05	1,266.52	8.71	95.95	7.58
	1		1		1	
Depreciation	800.38	5.32	813.71	5.59	(13.33)	(1.64)

Depreciation	800.38	5.32	813.71	5.59	(13.33)	(1.64)
EBITDA	2,597.86	17.26	2,474.90	17.01	122.96	4.97





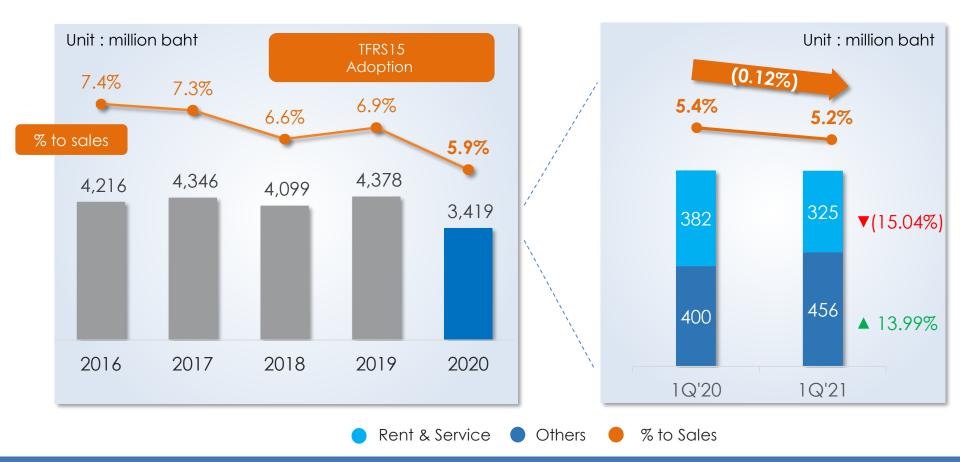


• Sales in 1Q'21 has increased as the stores operate as normal while comparing to 1Q'20 the stores were close for 10 days in Thailand and 15 days in Malaysia as well as weaken economic environmental.

*Service Income (Home Service) was included since 2018

• Other Income



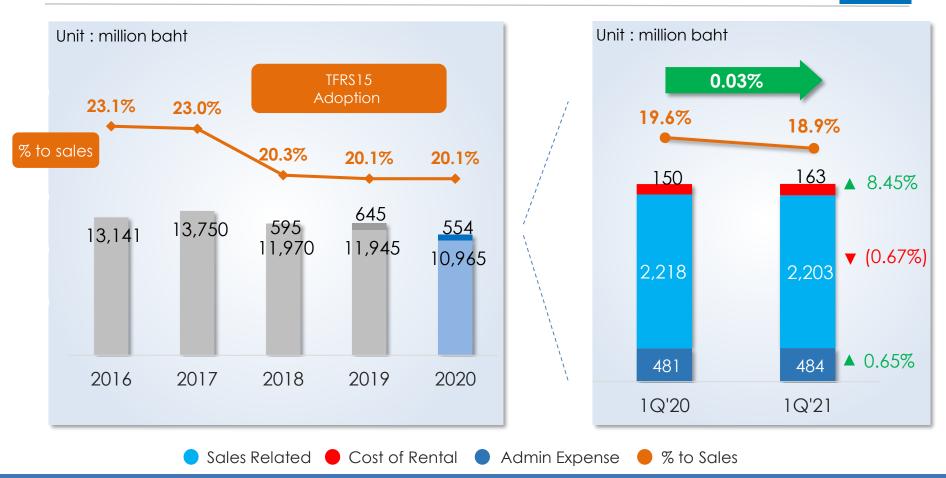


- Rental and service income amounted to Baht 324.55 million, a decrease of Baht 57.45 million or down by 15.04% as the Company has lowered or suspended the rent for tenants in HomePro and Market Village.
- Other income was Baht 455.61 million, an increase of Baht 55.90 million or up by 13.99% in relation to the higher-level of promotional activities with vendors.

*Exclude finance income, which was presented on a separate line in the financial statement.

G^o SG&A Expenses

HomePro



- The amount decreases in SG&A resulted from the tighter cost control and from the decreased in personnel expenses, utility expenses and depreciations. As a result, SG&A as a percentage of sales was marginally reduced from 18.63% in the previous year to 17.89% in 1Q'21.
- Cost of Rental increased due to due to higher utility costs, maintenance cost, and outsourced labor cost of space rental business. As a result of full stores operating in the 1st quarter of 2021 when compared with the temporary close during end of March 2020.

Profitability Ratio





The gross profit margin as a percentage of sales has marginally increased from 25.71% in the same period last year to 25.73%. This resulted from the change of product mix from the product that have higher margin.







FY	2016	2017	2018	2019	2020	1Q'20	1Q'21
EPS	0.31	0.37	0.43	0.47	0.39	0.10	0.10

NPAT in 1Q'21 increased by 7.58% and NPAT as a percentage of sales increased from 8.71 % in 1Q'20 to 9.05% in 1Q'21. Earnings per share (EPS) were Baht 0.10 in 1Q'21.

Balance Sheet at a glance



Unit : million baht

	31 Mar 2021	31 Dec 2020	Var	% change
Cash & Deposit	5,479.04	3,282.69	2,196.35	66.91
Inventory	11,612.73	10,344.56	1,268.17	12.26
Land Building & Equipment	38,765.10	39,225.30	(460.20)	(1.17)
Others	2,710.03	3,238.23	(528.20)	(16.31)
Total Assets	58,566.90	56,090.77	2,476.12	4.41
Financial Debt*	18,492.49	18,002.09	490.40	2.72
Account Payable	13,651.18	13,050.31	600.87	4.60
Others	3,473.91	3,473.13	0.78	0.02
Total Liabilities	35,617.58	34,525.53	1,092.05	3.16
Paid-Up Capital	13,151.20	13,151.20	_	-
Share Premium	646.32	646.32	-	-
Retain Earnings	9,151.79	7,767.72	1,384.07	17.82
Total Equities	22,949.31	21,565.24	1,384.07	6.42

*Included impact of TFRS16 on lease liabilities 4,667.41 of Million baht







CCI CPI

The Consumer sentiment in March has dropped to 48.5 following an increase 49.4 points in February from 47.8 in January. Due to the concerned over the pandemic and the slow progress in rolling out vaccinations by the government. In addition, consumers also felt that the economy has not recovered yet despite the government launching various economic stimulus packages, especially financial handouts under the Rao Chana (We Win) program and the Co-Pay measure to help people pay for goods in an effort to boost spending.

2021 Stimulus package for Individuals



Stimulus Package from government

Second phase of co-payment scheme

Amount of subsidies raised from 3,000 to 3,500 baht per person.

WeWin cash handout scheme

• Two monthly payments, total of 7,000 baht to the self-employed, farmers and welfare card holders.

Section 33 We Love Each Other

• The government will pay a 4,000 Baht relief for social security members and salaried employees in the private sector. (Approximately 9 million people)

We Travel together

The government provides 3 support schemes for tourism industry which are 1. Rebate 40% of a hotel book but limit to 3,000 THB per night 2. Coupon 900 THB for restaurants and tourist attractions discount ,and 3. Rebate 40% of air ticket but limit to 3,000 THB per person.

🕎 Margin expansion through Private Label

















Quality **and** worthiness



Continuous development





HomePro

HomePros MEED



	HomePro	HOME		Malaysia	
2021 New stores	I	-	-	1	
2Q	-	-	-	1	
2Н	1	-	-	-	

Our stores in 2021

Total (stores)	87	9	14	7
----------------	----	---	----	---













